

USAV Academy Online Course Instructions





- Complete the modules in the course designated for your certification; example:
 - 202 Existing Junior Regional & Provisional Referee Training
 - 203 Existing Regional Referee Training
 - Junior National and National referees have separate course requirements that meet OVR course requirements
- You do not need to complete all modules at one time
- Consider the following additional courses:
 - "Cram Session" rules study & exam prep

The Officials Academy *OPTIONAL*. You also have access to ALL training modules through this course (see page 7 of these instructions).



SportsEngine Access to USAV Academy

QUICK ACCESS INSTRUCTIONS

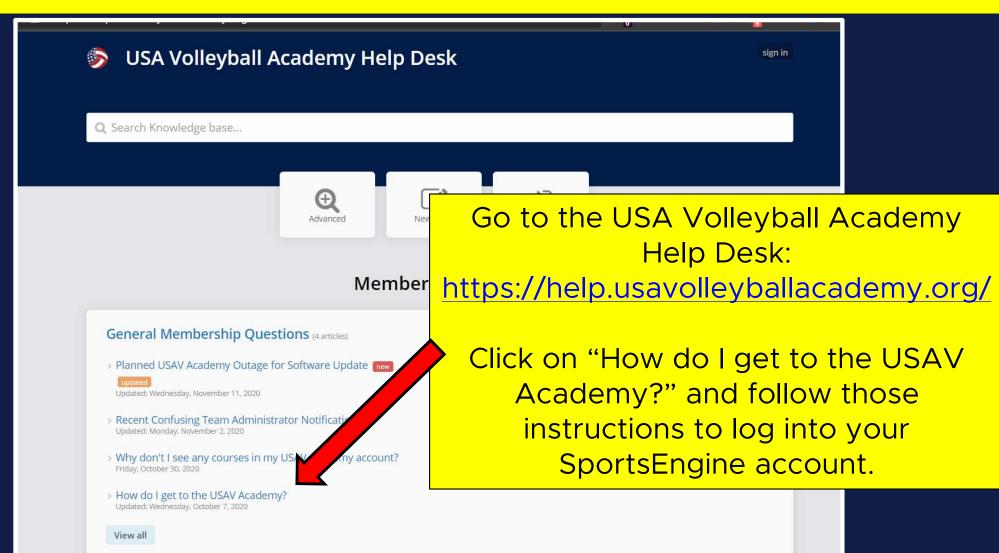
- After you have logged into your SportsEngine account:
 - Click on Household in the menu on the left
 - On your "card", click VIEW PROFILE at the bottom
 - On the next screen, in the "card" on the right, click VIEW DETAILS
 - On the next screen, you will see USA VOLLEYBALL ACADEMY in the upper right area of the screen

NOTE: The next two slides provide more detailed instructions for accessing the USAV Academy if the above instructions don't help!



Extra Login Help from the USAV "HELP DESK"

https://help.usavolleyballacademy.org/

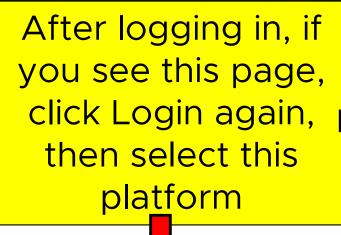





Login Page for SportsEngine

https://user.sportngin.com/users/sign_in

* sportsengine
Sign In
Enter Email or Phone
CONTINUE
Don't have an account? CREATE ACCOUNT
What's SportsEngine? Need Help? SportsEngine Help Center
Terms & Conditions Privacy Policy © 2023 SportsEngine. All Rights Reserved.








Content Library

After you are in the USAV Academy, click on **Content Library** in the menu on the left. You will then see a list of available courses in the middle of the page. Click on the appropriate course for your certification.

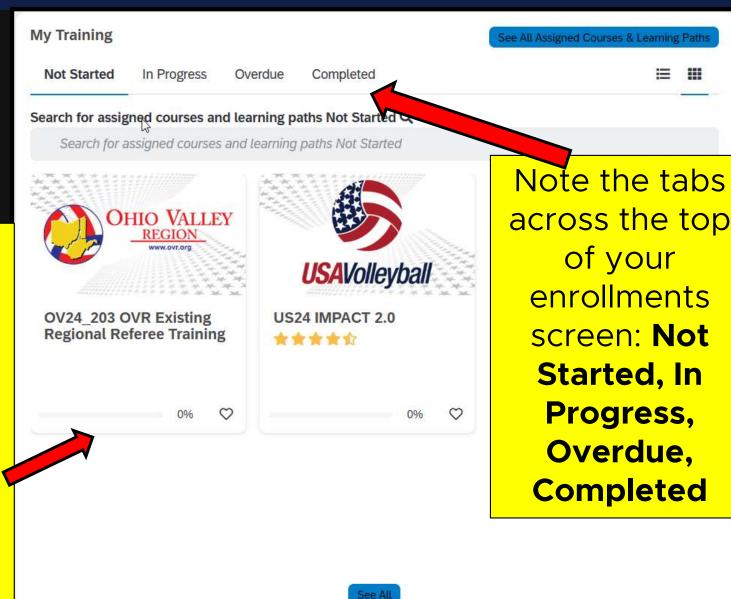




Your Enrollments

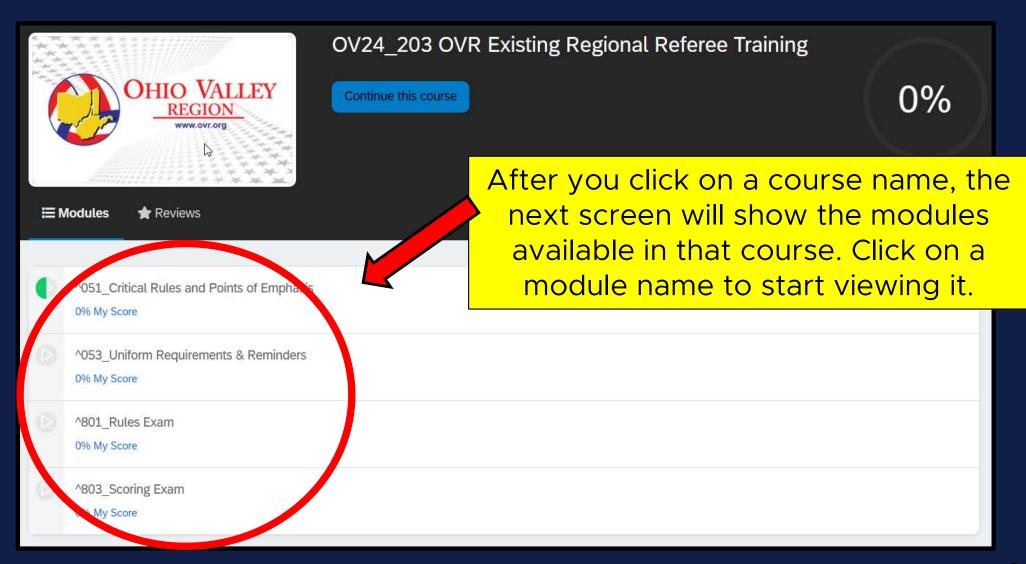


After you enroll in a course, you will find that course by clicking on your **Enrollments** in the menu on the left. Select the course you'd like to view by clicking on it.











Starting Your Modules

After you click on a module, it will begin playing automatically. Advance to the **M** NEXT M next slide by using the buttons Help and Resources at the bottom of the screen. **USAVolleyball** Menu Notes 1.1. Introduction 1.2. Know Your Volleyball? 1.3. Junior Second Referee Sit. **USAVolleyball** 1.4. Pre-Match Duties 1.5. Score Sheet 1.6. Pre-Match Duties 1.7. Line-up Sheets 1.8. Discussion With First Refe 1.9. Start of Match JUNIOR SECOND REFEREE (~23 min.) 1.10. Responsibilities During t. 1.11. Responsibilities During t.. 1.12. Transition 1.13. Responsibilities During t.. 1.14. Net Contact 1.15. Illegal Net Contact 1.16. Illegal Net Contact 1.17. Illegal Net Contact < PREV 1.18. Legal Net Contact



Navigating Your Modules

As you progress through a module, the navigation buttons in the upper right corner of the screen allow you to either advance to the next module in the course, or to exit the course.





Completing Your Modules



OV24_203 OVR Existing Regional Referee Training

Continue this course

A progress bar shows how you're doing with each module.

0%

^051_0 ritical Rules and Points of Emphasis
676 My Score

^053_Uniform Requirements & Reminders
0% My Score

^801_Rules Exam
0% My Score

^803 Scoring Exam

0% My Score

HAVE A GREAT SEASON IN THE OVR!!